





CIRCUIT

I I IIII TORMO

/ / / / / / CIR

GENERALITAT



# Campeonato Interautonómico de Velocidad

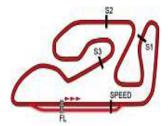
#### 21 - 23 Septiembre 2018

# Circuit de la C.Valenciana

Leng	th: 4	4005 metros	Result	S		2	Ent.0	Cronor	netrado	Agusta-Ya	amaha	
Pos.	N.	Rider	Team	Motorcycle	Nat.	Best Lap	iL	Laps	Gap	Interval	Speed	Cat.
1	30	ZAMORANO, Joan	Motos Gaspar	Yamaha	ESP	01:39,423	3	3			145,02	OP
2	41	LLARREA,Paxti	MRD Fly Group	Yamaha	ESP	01:39,986	4	4	00:00,563	00:00,563	144,2	OP
3	77	VIGUERAS,David	Dayam 77 RT	Yamaha	ESP	01:40,683	6	6	00:01,260	00:00,697	143,2	OP
4	53	NAVARRO,Raúl	Team Pelu	Yamaha	ESP	01:40,844	8	8	00:01,421	00:00,161	142,97	OP
5	49	TORRAS,Raúl	Martimotos.com	Yamaha	ESP	01:41,176	10	11	00:01,753	00:00,332	142,5	OP
6	4	GONZALEZ,Alexis	Privado	MV Agusta	ESP	01:42,172	9	10	00:02,749	00:00,996	141,11	CF3
7	83	PEREZ,Jacob	Motos Gaspar	Yamaha	ESP	01:42,322	9	11	00:02,899	00:00,150	140,91	OP
8	220	GONZALEZ, David	Acoasa RT	Yamaha	ESP	01:42,402	5	5	00:02,979	00:00,080	140,8	OP
9	34	CARRACEDO, Iker		Yamaha	ESP	01:42,586	3	6	00:03,163	00:00,184	140,55	OP
10	38	DE ARRIBA,Raúl	JR38 Racing	Yamaha	ESP	01:42,781	10	11	00:03,358	00:00,195	140,28	OP
11	7	SANTACREU, Jaime J.	Motoapunt R.	Yamaha	ESP	01:42,948	5	6	00:03,525	00:00,167	140,05	OP
12	114	ROJAS,Miguel	Flygroup	Yamaha	ESP	01:42,989	5	6	00:03,566	00:00,041	140	OP
13	2	DAGUET,Carl	Ridocci Performance	MV Agusta	ESP	01:43,669	9	12	00:04,246	00:00,680	139,08	CF3
14	14	LOPEZ, Israel	XCTech	MV Agusta	ESP	01:44,364	8	11	00:04,941	00:00,695	138,15	CF3
15	33	MONTERO, Eduardo	GV Racing	Yamaha	ESP	01:44,515	6	6	00:05,092	00:00,151	137,95	OP
16	130	MARTINEZ, Javier	Hawkers	Yamaha	ESP	01:44,553	7	8	00:05,130	00:00,038	137,9	OP
17	3	FERNANDEZ, Juan	Team Dolo	MV Agusta	ESP	01:44,678	6	6	00:05,255	00:00,125	137,74	CF3
18	98	ALVAREZ, José M.		Yamaha	ESP	01:45,119	9	11	00:05,696	00:00,441	137,16	OP
19	96	CHAMORRO, Moisés	R.Bikers Team	Yamaha	ESP	01:45,516	10	12	00:06,093	00:00,397	136,64	OP
20	31	PEINADO,David	Box31	MV Agusta	ESP	01:45,785	3	6	00:06,362	00:00,269	136,3	CF3
21	78	GONZALEZ, Adolfo	Team ADN Zero	Yamaha	ESP	01:46,299	8	10	00:06,876	00:00,514	135,64	OP
22	37	GONZALEZ, Iván	XCTech	MV Agusta	ESP	01:46,643	12	12	00:07,220	00:00,344	135,2	CF3
23	56	GARCIA, Miguel A.	Privado	MV Agusta	ESP	01:46,755	12	12	00:07,332	00:00,112	135,06	CF3
24	13	DENGRA, José I.	Box31	MV Agusta	ESP	01:48,251	8	10	00:08,828	00:01,496	133,19	CF3
25	58	JIMENEZ,Juan M.		Yamaha	ESP	01:48,705	3	11	00:09,282	00:00,454	132,63	OP
26	27	PUERTO,Damián	CIV Motorsport	MV Agusta	ESP	01:50,080	10	10	00:10,657	00:01,375	130,98	CF3
27	22	VILANOVA,Miguel	Endorfine MS	MV Agusta	ESP	01:50,120	3	5	00:10,697	00:00,040	130,93	CF3
28	19	RIPOLL,Ignacio	Box31	MV Agusta	ESP	01:50,390	3	10	00:10,967	00:00,270	130,61	CF3
29	21	CIURANA, Jessica	Ridocci Performance	MV Agusta	ESP	01:51,229	4	6	00:11,806	00:00,839	129,62	CF3
30	123	DALL ARA, Anacleto		Yamaha	ESP	01:51,565	4	5	00:12,142	00:00,336	129,23	OP
31	15	FONTESTAD,Sergio	Ridocci Performance	MV Agusta	ESP	01:51,943	3	6	00:12,520	00:00,378	128,8	CF3
32	6	FLORENSA, Judit	CIV Motorsport	MV Agusta	ESP	01:54,428	6	12	00:15,005	00:02,485	126	CF3
33	29	LOPEZ-NAVARRO,C.	Motos Bordoy	MV Agusta	ESP	01:56,767	2	5	00:17,344	00:02,339	123,48	CF3

Circuit de la C.Valenciana	Official Provisional Official	Length: 4005 m. Hour: 13:45
JURY:	C.of the Course:	C.Timekeeper:
Hour:	Hour:	Hour: 14:18:37
BMWeir easyRace	MotoDes Moter	
DUNLOP	ELLI antogestone Matterioline for	FCMM
CRONOCIRCUIT: oscar.gut	ierrez@circuitvalencia.com	delates de management

Master Timing, Sport Timing Systems, cronometrajes.es - mastertiming.es by Eventronic www.eventronic.es 19FJAP63





eración de Notociclismo de la Comunidad Valenciana

GENERALITAT

Circuit de la C.Valenciana

21 - 23 Septiembre 2018

Circuit de la C.Valenciana

#### Campeonato Interautonómico de Velocidad

# VUELTA A VUELTA SECTORES 2 Ent.Cronometrado Agusta-Yamaha

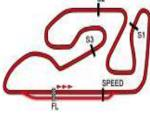
	2 - DAGUET,C	arl		P.Vm	ax: 4	T. Ideal: 0'	:43,450		13 - DENGRA,	José I.		P.Vm	ах: 1	T. Ideal: 0'	1:47,975
٧.	Tiempo	Sector 1	Sector 2	Sector 3	Sector 4	V.Max	Hora	v	/. Tiempo	Sector 1	Sector 2	Sector 3	Sector 4	V.Max	Hora
	START			00:25,489			13:47:07		1 START			00:25,650			13:46:57
	01:46,190			00:24,637			13:48:53		2 01:49,076			00:25,367			13:48:46
	01:48,523			00:26,992			13:50:42		3 01:48,831			00:25,228			13:50:34
	01:49,806			00:24,692			13:52:31		4 01:49,019	,	,	00:25,220	,		13:52:24
	01:48,387	-	-	00:24,002			13:54:20		5 PIT			00:25,967			13:54:30
	01:44,117			00:23,117 00:24,167			13:56:04		6 14:23,347			00:25,907			14:08:54
	01:44,117			00:24,707			13:57:48		7 01:50,365			00:26,091			14:08:54
			-	-											
	09:25,544			00:24,591			14:07:13		8 01:48,251			00:25,211			14:12:32
	01:43,669			00:24,218			14:08:57		9 01:48,334			00:25,538			14:14:21
	01:44,169	,		00:24,668	,		14:10:41		0 01:48,471		00:28,778	00:25,230			14:16:09
	02:05,600	,	,	00:35,645	,		14:12:47		14 - LOPEZ,Is	rael		P.Vma	ax: 7	T. Ideal: 01	1:44,218
12	02:16,592		00.34,074	00:29,981			14:15:03	۷	/. Tiempo	Sector 1	Sector 2	Sector 3	Sector 4	V.Max	Hora
	3 - FERNANDE	zz,Juan		P.Vm		T. Ideal: 0'	:44,582		1 START			00:24,750			13:47:24
۷.	Tiempo	Sector 1	Sector 2	Sector 3	Sector 4	V.Max	Hora	2	2 01:45,242	00:24,437	00:28,035	00:24,527	00:28,243		13:49:10
1	START	00:50,419	00:29,310	00:25,210	00:29,037		13:47:13		3 PIT	00:24,144	00:29,055	00:26,287	00:38,703		13:51:08
2	01:47,644	00:24,588	00:28,819	00:25,707	00:28,530	1	13:49:01		4 04:22,475	02:59,446	00:28,869	00:25,226	00:28,934		13:55:30
3	01:44,936	00:24,325	00:27,781	00:24,240	00:28,590		13:50:46	;	5 PIT	00:24,885	00:28,530	00:25,939	00:37,784		13:57:27
4	01:47,998	00:24,160	00:29,261	00:24,695	00:29,882		13:52:34		6 09:32,326	08:08,856	00:28,787	00:25,034	00:29,649		14:07:00
	01:53,429			00:26,688			13:54:27		7 01:46,445			00:24,954			14:08:46
6	01:44,678	00:24,189	00:27,728	00:24,181	00:28,580		13:56:12		8 01:44.364	00:24,042	00:27,798	00:24,431	00:28,093	1	14:10:31
	4 - GONZALEZ	7 Alexis		P.Vm	av 6	T. Ideal: 01	·41 951	1	9 01:46,486	00:24,614	00:28,538	00:24,805	00:28,529		14:12:17
		,	• • •						0 01:48,847	00:24,399	00:30,103	00:25,220	00:29,125		14:14:06
	Tiempo	Sector 1	Sector 2				Hora		1 01:45,101	,	,	00:24,285	,		14:15:51
	START			00:24,800			13:47:19		15 - FONTEST			P.Vma		T. Ideal: 01	
	01:44,078			00:23,981			13:49:03				Sector 2				,
	01:43,069			00:23,585			13:50:46	-	/. Tiempo	Sector 1			Sector 4		Hora
	01:47,014			00:25,044			13:52:33		1 START			00:27,819			13:47:58
	PIT		-	00:24,519			13:54:27		2 01:53,229			00:26,556			13:49:51
	13:19,132			00:24,588			14:07:46		3 <b>01:51,943</b>			00:26,064			13:51:43
	01:43,165			00:23,974			14:09:29		4 01:52,478			00:26,539			13:53:35
	01:42,440			00:23,783			14:11:11		5 01:51,979			00:26,385			13:55:27
	01:42,172		-	00:23,693			14:12:54		6 PIT	-	00:30,246	00:26,857			13:57:34
10	PIT		00:29,462	00:24,810			14:14:50		19 - RIPOLL,Iç	ynacio		P.Vma	ax: 23	T. Ideal: 01	1:49,894
	6 - FLORENSA	A,Judit		P.Vm		T. Ideal: 0'	:53,729	V	/. Tiempo	Sector 1	Sector 2	Sector 3	Sector 4	V.Max	Hora
	Tiempo	Sector 1	Sector 2				Hora		1 START	01:35,569	00:30,488	00:27,820	00:30,350		13:48:03
1	START	01:12,538	00:33,261	00:28,999	00:32,386		13:47:46		2 01:51,015	00:25,919	00:29,206	00:26,140	00:29,750		13:49:54
2	01:58,610	00:26,853	00:31,809	00:28,215	00:31,733		13:49:45		3 <b>01:50,390</b>	00:25,772	00:29,156	00:25,765	00:29,697	,	13:51:45
3	01:57,594	00:26,717	00:31,711	00:27,863	00:31,303		13:51:43		4 PIT	00:26,054	00:29,742	00:27,082	00:42,023		13:53:50
4	01:56,149	00:26,314	00:30,819	00:27,448	00:31,568		13:53:39	1	5 03:41,852	02:16,237	00:29,217	00:26,246	00:30,152		13:57:32
5	01:54,989	,	,	00:27,070	,		13:55:34		6 09:58,673			00:26,343			14:07:30
6	01:54,428	00:25,995	00:31,100	00:27,001	00:30,332		13:57:28		7 01:50,675	00:25,925	00:29,236	00:25,687	00:29,827		14:09:21
7	09:25,946	05:27,749	00:33,362	00:29,044	00:32,225		14:06:54	1	8 01:50,394	00:25,890	00:28,972	00:25,743	00:29,789		14:11:11
8	01:57,111	00:26,709	00:31,347	00:27,951	00:31,104		14:08:51	1	9 01:50,788	00:25,538	00:29,268	00:26,058	00:29,924		14:13:02
9	01:55,464	00:26,235	00:30,908	00:27,642	00:30,679		14:10:47	1	0 01:50,663	00:25,697	00:29,373	00:25,848	00:29,745		14:14:53
	01:54,867			00:27,298			14:12:42		21 - CIURANA			P.Vm		T. Ideal: 01	
	01:54,833	00:25,818	00:30,803	00:27,485	00:30,727		14:14:36			•					
	01:56,055	-	-	00:27,470			14:16:32	_	/. Tiempo	Sector 1		Sector 3			Hora
	7 - SANTACRE				· · · ·	T. Ideal: 01			1 START			00:27,099			13:47:35
V									2 01:52,571			00:26,678			13:49:28
	Tiempo	Sector 1		Sector 3			Hora		3 01:52,296			00:26,164			13:51:20
	START	-	-	00:26,105			13:48:38		4 01:51,229		,	00:26,533			13:53:11
	01:43,997			00:24,334			13:50:22		5 01:53,291			00:26,881			13:55:04
	01:44,295	,	,	00:24,509	,		13:52:06	_	6 01:54,224	00:25,730	00:30,759	00:26,908	00:30,827		13:56:59
	01:43,514			00:25,006			13:53:50		22 - VILANOV	A,Miguel		P.Vma	ax: 22	T. Ideal: 01	1:50,018
E	01:42,948	00:23,262	00.527382	00.5430	00:27.934		13:55:33			0	0	0	0		Hora
								v V	. Tiempo	Sector 1	Sector 2	Sector 3	Sector 4	v.Max	nula
	01:43,575			00:25,197			13:57:16		<ol> <li>Tiempo</li> <li>START</li> </ol>			Sector 3 00:27,906			13:48:03





deración de Motociclismo de la Comunidad Valenciana

GENERALITAT CIRCUIT VALENCIANA



Circuit de la C.Valenciana

Campeonato Interautonómico de Velocidad

21 - 23 Septiembre 2018

Circuit de la C.Valenciana

			Campe	οπαιό π	nerau		0 0	e Velocida	au					
FL	1.1		VUELTA		TA SE	CTORES	2 EI	nt.Cronom	etrado Ag	justa-Ya	maha			
2 01:50,462	00:25,322	00:29,514	00:26,237	00:29,389		13:49:54	2	01:47,290	00:24,671	00:28,524	00:24,874	00:29,221	-	13:49:50
3 01:50,120			00:25,902			13:51:44		01:48,878	00:24,997	00:28,921	00:25,872	00:29,088		13:51:39
4 PIT	00:25,566	00:30,766	00:27,164	00:39,849		13:53:47	4	01:47,804	00:25,396	00:28,567	00:25,004	00:28,837		13:53:26
5 PIT	02:17,980	00:29,528	00:26,489	00:39,116		13:57:40	5	01:47,221	00:24,799	00:28,499	00:24,825	00:29,098		13:55:14
27 - PUERTO,	Damián		P.Vm	ax: 29	T. Ideal: 01	1:50,006	6	01:47,972	00:24,887	00:28,509	00:25,117	00:29,459		13:57:02
V. Tiempo	Sector 1	Sector 2	Sector 3	Sector 4	V Max	Hora	7	10:05,426	06:42,346	00:29,356	00:25,245	00:29,185		14:07:07
1 START			00:27,146		Timux	13:48:30		01:47,290				00:28,715		14:08:54
2 01:54,039			00:27,140			13:50:24		01:46,765	,	,	,	00:28,760		14:10:41
3 01:51,447			00:25,951			13:52:15		01:48,005	,	,	,	00:29,670		14:12:29
4 PIT		-	00:26,645			13:54:24		01:47,737				00:28,962		14:14:17
5 02:16,797			00:26,247			13:56:41		01:46,643		00:28,271				14:16:03
6 11:33,035			00:26,383			14:08:14		38 - DE ARRIE	BA,Raúl		P.Vm	ax: 11 1	. Ideal: 01	:42,285
7 01:51,412	00:25,611	00:29,798	00:26,109	00:29,894		14:10:06		Tiempo	Sector 1	Sector 2	Sector 3	Sector 4	V.Max	Hora
8 01:50,275	00:25,572	00:29,331	00:25,679	00:29,693		14:11:56	1	START	01:17,749	00:30,260	00:26,560	00:28,881		13:47:43
9 01:51,550			00:26,036			14:13:48	2	01:45,372				00:28,015		13:49:28
10 <b>01:50,080</b>		00:29,351	00:25,733	00:29,627		14:15:38		01:44,603		00:28,095				13:51:13
29 - LOPEZ-N	AVARRO,C.		P.Vm	ax: 12	Γ. Ideal: 01	1:55,807		01:43,860		00:27,660				13:52:56
V. Tiempo	Sector 1	Sector 2	Sector 3	Sector 4	V.Max	Hora	-	01:47,918		00:28,033				13:54:44
1 START			00:28,523			13:47:43	6	,		00:27,500	-			13:56:28
2 01:56,767		-	00:27,570			13:49:39		11:22,304				00:28,389		14:07:50
3 02:56,360			00:31,450			13:52:36	8 9	01:43,713 01:43,237		00:27,808		00:27,564		14:09:34 14:11:17
4 01:57,553	00:27,337	00:30,898	00:28,030	00:31,288		13:54:33		01.43,237 <b>01:42,781</b>		00:27,617	-			14:11:17
5 02:07,492	00:26,795	00:30,523	00:38,615	00:31,559		13:56:41		01:42,909		<b>00:27,237</b>	-			14:13:00
30 - ZAMORA	NO,Joan		P.Vm	ax: 33	Γ. Ideal: 01	1:39,283		41 - LLARREA			· · ·	,	. Ideal: 01	
V. Tiempo	Sector 1	Sector 2	Sector 3	Sector 4	V.Max	Hora		Tiempo		Sector 2				Hora
1 START	07:12,418	00:28,308	00:25,131	00:27,565		13:53:33	1	-		00:27,811			TIMUX	13:51:05
2 01:39,985			00:23,562			13:55:13		01:40,443				00:26,979		13:52:45
3 <b>01:39,423</b>	00:22,375	00:26,524	00:23,550	00:26,974		13:56:52		01:42,008		00:26,892	-			13:54:27
31 - PEINADO	,David		P.Vm	ax: 10 T	r. Ideal: 01	1:45,710		01:39,986				00:26,760		13:56:07
V. Tiempo	Sector 1	Sector 2	Sector 3	Sector 4	V.Max	Hora		49 - TORRAS,	Raúl		P.Vm	ax: 13 1	. Ideal: 01	:41,176
1 START			00:25,409			13:47:35	۷.	Tiempo	Sector 1	Sector 2	Sector 3	Sector 4	V.Max	Hora
2 01:47,166		-	00:24,684			13:49:22	1	-	01:20,630	00:29,659		00:28,458		13:47:44
3 <b>01:45,785</b>		-	00:24,666			13:51:08	2	01:44,130	00:24,091	00:28,007	00:24,628	00:27,404		13:49:28
4 01:45,973			00:24,630			13:52:54	3	01:44,267	00:24,377	00:27,791	00:24,536	00:27,563		13:51:13
5 01:47,121		-	00:24,939			13:54:41	4	PIT	00:23,709	00:28,041	00:25,167	00:36,652		13:53:06
6 PIT		00:36,892	00:33,402			13:57:10	5	03:39,528	02:18,893	00:28,287	00:24,614	00:27,734		13:56:46
33 - MONTER	O,Eduardo		P.Vm	ax: 28	F. Ideal: 01	1:44,515	6	10:47,163	07:21,459	00:28,506	00:24,703	00:27,498		14:07:33
V. Tiempo	Sector 1		Sector 3			Hora		01:42,926		00:27,627				14:09:16
1 START	02:00,863	00:29,611	00:26,034	00:29,917		13:48:26		01:42,146		00:27,570	,			14:10:58
2 01:46,775			00:25,435			13:50:12		01:42,156		00:27,211				14:12:40
3 01:46,369			00:25,119			13:51:59		01:41,176				00:26,918		14:14:21
4 01:46,931			00:25,478			13:53:46		01:42,268		00:27,283				14:16:04
5   01:45,017 6 <b>01:44,515</b>			00:25,181 <b>00:24,991</b>			13:55:31		53 - NAVARR	- /		P.Vm		. Ideal: 01	:40,844
34 - CARRAC		00.27,009				13:57:15		Tiempo				Sector 4	V.Max	Hora
	•	Co ete a O			F. Ideal: 01			START 01:41,725		00:27,841 00:27,079				13:47:05 13:48:47
V. Tiempo			Sector 3		v.Iviax	Hora		01:42,473		00:27,485				13:50:30
1 START			00:24,551 00:24,425			13:47:46		01:42,686		00:27,107				13:52:12
2 01:46,435 3 <b>01:42,586</b>			00.24,425 00:24,017			13:49:32 13:51:15		01:41,555		00:27,280				13:53:54
4 01:46,811			00:24,017			13:53:01		PIT	,	00:28,546	,	,		13:55:46
5 01:43,103			00:23,000			13:54:45		11:32,697		00:28,325				14:07:18
6 01:44,959			00:24,130			13:56:30		01:40,844		00:26,945				14:08:59
37 - GONZALI			P.Vm		r. Ideal: 01			56 - GARCIA,I			P.Vm		. Ideal: 01	:46,499
V. Tiempo		Sector 2	Sector 3			Hora	۷.	Tiempo	Sector 1	Sector 2	Sector 3	Sector 4	V.Max	Hora
1 START			00:27,026			13:48:02	1	START	00:40,539	00:29,931	00:25,980	00:29,860		13:47:06
	-,	-,					2	01:49,832	00:25,174	00:29,680	00:25,610	00:29,368		13:48:55
	-	-					22.7				A PROPERTY		35	







GENERALITAT



Circuit de la C.Valenciana

# Campeonato Interautonómico de Velocidad

21 - 23 Septiembre 2018

Circuit de la C.Valenciana

	FL					TA SE	CTORES	2 Ent (	Cronome	- etrado Δo	uusta-Ya	maha			
3	01:48,409	00:24,769	00:29,025	-	-		13:50:44		- CHAMORF		Juota Ta	P.Vm	ax:27 T	T. Ideal: 01	·44 935
	01:49,200		00:29,122				13:52:33			•	• • •				
	01:47,612		00:28,709				13:54:21	-	empo	Sector 1	Sector 2		Sector 4	V.Max	Hora
	01:47,068		00:28,459	-			13:56:08		TART		00:32,012				13:48:26
	10:38,866		00:30,712	-			14:06:46		:49,908	,	00:29,260	,	,		13:50:15
	01:48,945	-	00:28,765	-			14:08:35		:48,314		00:29,549	-			13:52:04
	01:48,065		00:28,786				14:10:23		:47,020		00:28,740				13:53:51
	01:47,032		00:28,424	-			14:12:11		:47,266		00:28,617				13:55:38
	01:48,279	-	00:28,804	-			14:13:59		:47,880		00:29,052				13:57:26
	01:46,755		00:28,248				14:15:46		):00,553	,	00:30,675		,		14:07:26
	58 - JIMENEZ,	· · ·	,	P.Vm		r. Ideal: 0'			:47,642		00:28,979				14:09:14
	Tiempo	Sector 1	Sector 2	Sector 3			Hora		1:46,718 1 <b>:45,516</b>	,	00:28,829 00:28,225	,	,		14:11:01 14:12:46
1			00:30,235			• • • • • • • • • • • • • • • • • • • •	13:49:03		:45,890		00:28,384				14:12:40
	01:48,877		00:29,493				13:50:51		:46,403		00:28,766	-			14:16:19
	01:48,705	-	00:29,618	-			13:52:40				00.20,100			T Ideal: 01	
	01:49,388		00:29,482				13:54:30	90 -	- ALVAREZ	Jose IVI.				T. Ideal: 01	.44,910
	01:49,171		00:29,336				13:56:19	V. Ti	empo	Sector 1	Sector 2	Sector 3	Sector 4	V.Max	Hora
	10:40,347		00:30,444				14:06:59	1 ST	TART	01:58,413	00:30,096	00:26,525	00:29,213		13:48:23
	01:50,765		00:29,671				14:08:50	2 01	:47,536	00:24,673	00:28,481	00:25,601	00:28,781		13:50:11
	01:49,318		00:29,668				14:10:39	3 01	:47,470	00:24,119	00:28,889	00:25,558	00:28,904		13:51:58
	01:49,313	,	00:29,508	,	,		14:12:28	4 01	:47,998	00:24,057	00:28,515	00:25,853	00:29,573		13:53:46
	01:49,636		00:29,952				14:14:18	5 01	:47,109	00:24,147	00:28,592	00:24,944	00:29,426		13:55:34
	01:49,656	,	00:29,535	,	,		14:16:08		:46,714	00:24,117	00:28,261	00:25,133	00:29,203		13:57:20
	77 - VIGUERA		00.20,000	P.Vm				7 11	:56,589	,	00:28,727	,	,		14:09:17
		,				F. Ideal: 0			:46,079		00:28,335				14:11:03
V.	Tiempo	Sector 1			Sector 4	V.Max	Hora	9 <b>0</b> 1	1:45,119		00:28,210				14:12:48
1	START		00:28,700				13:47:26		:46,000		00:28,062				14:14:34
	01:41,675	00:23,370	00:27,083	00:23,986	00:27,236		13:49:08	11 01	:46,613	00:24,374	00:28,210	00:25,297	00:28,732		14:16:21
	01:41,189	-	00:26,810	-			13:50:49	114 -	- ROJAS,Mi	guel		P.Vm	ax: 24	T. Ideal: 01	:42,908
	01:41,964		00:26,823				13:52:31	V. Ti	empo	Sector 1	Sector 2	Sector 3	Sector 4	V.Max	Hora
	01:41,078		00:26,714	-			13:54:12	-	TART		00:30,393				13:48:15
6	01:40,683	00:23,052	00:26,622	00:23,678	00:27,331		13:55:53		:45,976		00:28,101	-			13:50:00
7	78 - GONZALE	Z,Adolfo		P.Vm	ax: 26 🛛 🗍	Γ. Ideal: 0'	1:45,737		:44,228		00:27,845	-			13:51:45
۷.	Tiempo	Sector 1	Sector 2	Sector 3	Sector 4	V.Max	Hora		:48,939		00:29,816				13:53:34
1	START	01:57,924	00:31,185	00:27,213	00:29,994		13:48:26	5 <b>01</b>	1:42,989	00:23,425	00:27,377	00:24,473	00:27,714		13:55:17
2	01:46,567	00:24,067	00:28,575	00:25,358	00:28,567		13:50:12	6 01	:43,546	00:23,646	00:27,296	00:24,796	00:27,808		13:57:00
3	01:47,683		00:29,550				13:52:00	123 -	- DALL ARA	Anacleto		P.Vm	ax: 17 🛛 🗍	T. Ideal: 01	:51,245
4	01:46,922	-	00:28,299	-			13:53:47	V. Ti	empo	Sector 1	Sector 2	Sector 3	Sector 4	V Max	Hora
	PIT		00:29,799				13:55:44	-	TART		00:30,979				13:47:47
6	11:40,955		00:29,838				14:07:25		:54,685		00:31,183				13:49:42
	01:46,339		00:28,311				14:09:11		:52,309	,	00:30,393	,	,		13:51:34
	01:46,299		00:28,271				14:10:57		1:51,565		00:29,819				13:53:26
	01:55,121		00:28,866				14:12:53	5 PI			00:30,017				13:55:32
	01:47,404		00:29,052				14:14:40		- MARTINEZ			P.Vm		T. Ideal: 01	
1	83 - PEREZ,Ja	cob		P.Vm	ax: 14 📑	Γ. Ideal: 0'	1:41,794			,	• • •				
۷.	Tiempo	Sector 1	Sector 2	Sector 3	Sector 4	V.Max	Hora		empo		Sector 2			V.Max	Hora
1	START	01:22,350	00:29,279	00:25,502	00:29,031		13:47:45		TART		00:29,190				13:47:50
2	01:43,862	00:24,075	00:27,948	00:24,347	00:27,492		13:49:29		:45,737		00:28,585				13:49:36
3	01:44,158	00:24,123	00:27,884	00:24,404	00:27,747		13:51:13		1:45,167 T	,	00:27,934	,	,		13:51:21
	01:43,324	00:23,366	00:27,840	00:24,503	00:27,615		13:52:57	4 PI			00:37,527				13:54:33
5	01:43,008	00:23,350	00:27,514	00:24,709	00:27,435		13:54:40		1:08,284		00:32,110				14:08:41
6	01:43,303		00:27,685				13:56:23		:45,560	,	00:28,557		,		14:10:27
7	11:34,331	07:59,652	00:29,033	00:31,239	00:33,302		14:07:57		1:44,553 T	,	00:28,189	,	,		14:12:12
8	01:43,328		00:27,539				14:09:41	8 PI			00:39,345				14:14:37
	01:42,322		00:27,640				14:11:23		- GONZALE			P.Vm		T. Ideal: 01	
	01:42,359	-	00:27,221	-			14:13:05	V. Ti		Sector 1	Sector 2	Sector 3	Sector 4	V.Max	Hora
11	01:42,638	00:23,233	00:27,708	00:24,286	00:27,411		14:14:48	1 S	TART	01:34,770	00:28,426	00:25,016	00:28,537		13:47:56
								2 01	:44,565	00:23,713	00:27,417	00:25,045	00:28,390		13:49:41









Circuit de la C.Valenciana

21 - 23 Septiembre 2018

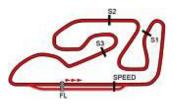
Circuit de la C.Valenciana

Campeonato Interautonómico de Velocidad

#### VUELTA A VUELTA SECTORES 2 Ent.Cronometrado Agusta-Yamaha

3	PIT	00:23,917	00:27,501	00:24,487	00:37,449	13:51:34
4	03:05,148	01:45,522	00:27,596	00:24,370	00:27,660	13:54:39
5	01:42,402	00:23,246	00:27,234	00:24,322	00:27,600	13:56:21











# Campeonato Interautonómico de Velocidad

21 - 23 Septiembre 2018

Circuit de la C.Valenciana Length: 4005 metros

Results Qualifying Practice

Agusta

Pos.	N.	Rider	Team	Motorcycle	Nat.	Time	Gap	Qualif. 1	iL	nL	Qualif. 2	iL	nL	ΤL	Cat.
1	4	GONZALEZ,Alexis	Privado	MV Agusta	ESP	01:42,153		01:42,153	4	12	01:42,172	9	10	22	CF3
2	2	DAGUET,Carl	Ridocci Performance	MV Agusta	ESP	01:43,669	00:01,516	01:43,748	8	11	01:43,669	9	12	23	CF3
3	3	FERNANDEZ, Juan	Team Dolo	MV Agusta	ESP	01:44,111	00:01,958	01:44,111	5	12	01:44,678	6	6	18	CF3
4	14	LOPEZ, Israel	XCTech	MV Agusta	ESP	01:44,364	00:02,211	01:44,507	12	12	01:44,364	8	11	23	CF3
5	31	PEINADO,David	Box31	MV Agusta	ESP	01:45,157	00:03,004	01:45,157	7	9	01:45,785	3	6	15	CF3
6	37	GONZALEZ, Iván	XCTech	MV Agusta	ESP	01:46,192	00:04,039	01:46,192	10	12	01:46,643	12	12	24	CF3
7	13	DENGRA, José I.	Box31	MV Agusta	ESP	01:46,723	00:04,570	01:46,723	8	13	01:48,251	8	10	23	CF3
8	56	GARCIA, Miguel A.	Privado	MV Agusta	ESP	01:46,755	00:04,602	01:47,362	6	12	01:46,755	12	12	24	CF3
9	22	VILANOVA,Miguel	Endorfine MS	MV Agusta	ESP	01:48,587	00:06,434	01:48,587	4	8	01:50,120	3	5	13	CF3
10	21	CIURANA, Jessica	Ridocci Performance	MV Agusta	ESP	01:49,705	00:07,552	01:49,705	5	7	01:51,229	4	6	13	CF3
11	27	PUERTO,Damián	CIV Motorsport	MV Agusta	ESP	01:50,080	00:07,927	01:50,608	6	9	01:50,080	10	10	19	CF3
12	19	RIPOLL,Ignacio	Box31	MV Agusta	ESP	01:50,390	00:08,237	01:50,421	9	11	01:50,390	3	10	21	CF3
13	15	FONTESTAD, Sergio	Ridocci Performance	MV Agusta	ESP	01:51,943	00:09,790	01:52,247	4	9	01:51,943	3	6	15	CF3
14	29	LOPEZ-NAVARRO,C.	Motos Bordoy	MV Agusta	ESP	01:53,636	00:11,483	01:53,636	11	12	01:56,767	2	5	17	CF3
15	6	FLORENSA, Judit	CIV Motorsport	MV Agusta	ESP	01:54,428	00:12,275	01:56,816	12	12	01:54,428	6	12	24	CF3

Circuit de la C.Valenciana	Final Official	Provisional Off	icial Ler	ngth: 4005	Hour: 13:45:00
JURY:	C.of the Cou	urse:	C.Tii	nekeeper:	
Hour:	Hour:		Hou	ır: 14:28:16	
BMWear	easyRace	toDes		6	Houkers RIDERS CUP
BUNLOP	TIRELLI ONIO	anterine MIGHELIN	fcm	FÇMM	
CRONOCIRCUIT:	oscar.gutierrez@circuitval	encia.com	Automació cataliana. de moto-inducras	anakitana mantanya Ba masasahang	

Master Timing, Sport Timing Systems, cronometrajes.es - mastertiming.es by Eventronic www.eventronic.es 19FJAP63